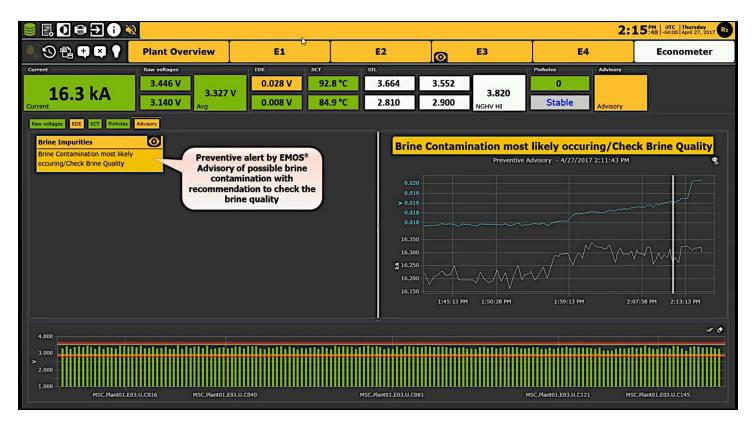


EMOS® ADVISORY

PROTECT YOUR MEMBRANES AND AVOID PLANT PERFORMANCE DECLINE

IMPROVE PLANT SAFETY WITH AUTOMATIC EVENT ROOT CAUSE ANALYSIS AND RECOMMENDED ACTIONS



KEY FEATURES AND BENEFITS

| FEATURES | BENEFITS |
|--|--|
| Fewer unplanned shutdowns | Actionable insights to prevent and fix cell room incidents |
| Shorter downtime when resolving incidents | Root cause identification of each fault |
| Improved operator effectiveness and efficiency | Recommended corrective action for each incident |
| Increased throughput | 100+ detectable hazard types (Advisory AI) |
| Reduced training time | Suited for the chlor-alkali, chlorate, and hydrogen industries |
| Fewer incidents escalated to shift supervisors/engineers | Covers all operation modes (startup, normal, shutdown, etc.) |



PRODUCT DATA SHEET

MKD0068 3.0 - EMOS Advisory AI

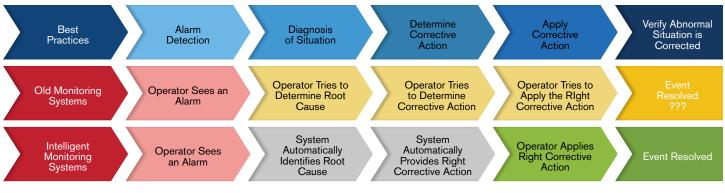
World Trade Center, 380 St-Antoine W., Suite 2000, Montreal, Quebec, Canada H2Y 3X7 514-987-1303 | R2.ca Information contained in this brochure is subject to patents and constitutes proprietary information of R2. No part of this document may be reproduced, distributed, or disclosed without the prior written permission of R2. All rights reserved. Copyright © Recherche 2000 Inc. 1996-2025.

"WHAT SHOULD I DO WITH THIS ALARM?"

This question raised by operators in control rooms epitomizes a key challenge of the chlor-alkali industry: preserving the technical know-how and expertise, in a context of experienced workers gradually retiring and young workers joining the industry. There indeed exists an important risk that knowledge might not be fully transferred between seasoned employees and new hires. Moreover, budget cuts sometimes lead to a reduction of staff in control rooms, which means that operators and engineers must now resolve more alarms in less time than before.

MORE MEANINGFUL AND ACTIONABLE ALARMS

This knowledge gap and need for greater efficiency in the control room can be addressed by using more intelligent monitoring systems that offer more meaningful alarms, with actionable information. The procedure to remedy an incident can broken down in 5 steps as shown below.

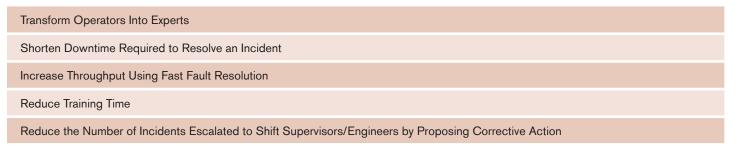


Automated Steps = Time Savings!

With older systems, successful incident resolutions depend on operator skills and the time required to carry out each step. However, more intelligent monitoring systems automatically diagnose a situation (root cause analysis) and determine the appropriate corrective action, reducing dependency on operator skill levels, and saving time.

ROOT CAUSE ANALYSIS AND RECOMMENDED CORRECTIVE ACTION

EMOS® Advisory answers these needs by specifying the cause of a hazard for each alarm and by recommending a precise corrective action, providing the following benefits:



PRODUCT DATA SHEET

R2

MKD0068 3.0 - EMOS Advisory Al

World Trade Center, 380 St-Antoine W., Suite 2000, Montreal, Quebec, Canada H2Y 3X7 514-987-1303 | R2.ca Information contained in this brochure is subject to patents and constitutes proprietary information of R2. No part of this document may be reproduced, distributed, or disclosed without the prior written permission of R2. All rights reserved. Copyright © Recherche 2000 Inc. 1996-2025.

ADVISORY AI: EARLY DETECTION OF FAULTS



EMOS® Advisory is offered in two product tiers: **Advisory** and **Advisory AI**. Leveraging machine learning, **Advisory AI** can detect faults hours before they occur by comparing, in real-time, the actual cell voltage with the predicted voltage, for the specific process conditions. Any important discrepancy between the two prompts an Advisory alarm, which enables operators to plan their intervention before an emergency shutdown is set off. This early detection of faults is unmatched in the industry!

UNIQUE FAULT DETECTIONS: BRINE IMPURITIES AND INSUFFICIENT ELECTROLYTE FLOW TO CELL

EMOS® Advisory AI protects chlor-alkali plants against many faults such as brine impurities or insufficient electrolyte flow to an individual cell, which are impossible to uncover using other vendor equipment. Based on its unique experience of analyzing over 67 000 electrolyser cells worldwide, R2 has developed best-in-class proprietary algorithms that increases plant safety and decreases the number of unplanned shutdowns.

ADVISORY TIER: PRE-CONFIGURED FOR CHLOR-ALKALI

Contrary to software packages offered by distributed control system (DCS) vendors that address many applications (oil refineries, power plants, etc) and that require heavy customization, **Advisory** is 100% optimized for chlor-alkali and it comes with built-in root causes and corrective actions for each alarm. Accordingly, chlorine and soda producers do not have to spend money hiring external engineering firms to configure their "alarm assistance" software. In addition, the **Advisory** tier does not require any voltage measuring hardware: just a connection to the DCS and the easy installation of a server.

| Features | Advisory Tier | Advisory Al Tier |
|---|---------------|------------------|
| Number of Faults Detected | 60 | 100+ |
| Early Detection of Some Faults, Hours Before they Occur | | |
| EMOS® Voltage Measuring Hardware | Not required | Required |



PRODUCT DATA SHEET

MKD0068 3.0 - EMOS Advisory Al

World Trade Center, 380 St-Antoine W., Suite 2000, Montreal, Quebec, Canada H2Y 3X7 514-987-1303 R2.ca Information contained in this brochure is subject to patents and constitutes proprietary information of R2. No part of this document may be reproduced, distributed, or disclosed without the prior written permission of R2. All rights reserved. Copyright © Recherche 2000 Inc. 1996-2025.

KEY FAULTS DETECTED

The key incidents that Advisory and Advisory AI can detect are listed below, as well as their frequency of occurrence and their impact.

KEY INCIDENTS DETECTED BY ADVISORY TIER

| Fault | Description | Frequency | Impact |
|--|--|-----------|--------|
| Insufficient brine flow (normal operation) | Low brine flow rate, reducing level in anolyte compartment. Can cause membrane damage. | Often | Severe |
| Insufficient catholyte flow (normal operation) | Low catholyte flow rate. Increases cell temperature. Might harm the membrane. | Often | Severe |
| Electrolyzer temperature too hot | Electrolyzer temperature too high, causing membrane (swelling, blistering) and cell damage. | Often | Severe |
| Electrolyzer temperature too cold | Electrolyzer temperature too low, causing cell voltage increase and membrane damage (salt deposition). | Often | Severe |
| Corrosive brine in catholyte mixture | Corrosives from last shutdown still present in brine. Corrosives migrate in membrane, poisoning it. | Often | Severe |

KEY INCIDENTS DETECTED BY ADVISORY AI TIER

| Fault | Description | Frequency | Impact |
|--|---|-----------|--------|
| Insufficient electrolyte flow to individual cell | Brine or catholyte flow to cell insufficient, due to plugged inlet tube or other reasons. Can cause membrane damage. | Often | Severe |
| Severe Pinhole | Important pinhole in membrane, reducing current efficiency to <88%. Causes increase in power consumption. | Often | Severe |
| Severe brine impurities | High concentration of impurities in brine, degrading membrane quality through precipitation of hydroxides or sales in membrane. Current efficiency decreases. | Average | Severe |
| Fast instrument failure | Electrolyzer sensor fails, giving wrong readings. Can cause electrolyzer to operate in inadequate conditions, damaging membranes, cathodes, or anodes. | Average | Severe |
| Cell temperature too hot | Cell temperature too high, causing membrane degradation (decarboxylation) and cell damage. | Often | Severe |

PRODUCT DATA SHEET

MKD0068 3.0 - EMOS Advisory AI

World Trade Center, 380 St-Antoine W., Suite 2000, Montreal, Quebec, Canada H2Y 3X7 514-987-1303 | R2.ca Information contained in this brochure is subject to patents and constitutes proprietary information of R2. No part of this document may be reproduced, distributed, or disclosed without the prior written permission of R2. All rights reserved. Copyright © Recherche 2000 Inc. 1996-2025.

FAULTS DETECTED BY ADVISORY TIER

| Operation Mode | Faults Detected |
|-----------------------|---|
| General | Installed cell not monitored Busbar overheat Cell temperature too hot Severe pinhole Pinhole at polarization Electrolysis without flow Partially filled and powered Partially filled and powered, no polarization Short circuit |
| Circulation | Polarization still on Polarization off Brine purge incomplete Polarization, no flow Polarization of cells not uniform |
| Low Load | Cell temperature too cold Feed brine pH too high during startup |
| Normal | Cell temperature too cold EDE precision bad Severe brine impurities Fast instrument failure Fast instrument failure Insufficient electrolyte flow to cells |
| Draining | Cells not chlorine free Polarization still on |

FAULTS DETECTED BY ADVISORY AI TIER

| Operation Mode | Faults Detected | |
|----------------|--|--|
| General | Chlorine pressure high Outle | Temperature difference of electrolyte high Electrolyzer temperature too hot DCS tag not plausible |
| Idle | Cahtolyte inlet valve leakage Acifie | overflow d brine blyte overflow Corrosive brine catholyte mixture Electrolyzer pressurized with chlorine Electrolyzer pressurized with hydrogen |
| Filling | | electrolyte too cold electrolyte too hot • Electrolyzer pressurized with chlorine Electrolyzer pressurized with hydrogen |
| Circulation | Insufficient brine flow Insuff Insuff Insuff | Electrolyzer not overflowing |
| Low Load | Insumclent catholyte now | up too fastrolyzer too coldCatholyte outlet concentration highCatholyte outlet concentration low |
| Normal | | rolyzer too hotCatholyte outlet concentration highCatholyte outlet concentration low |



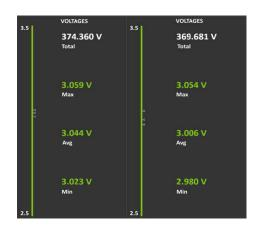
PRODUCT DATA SHEET

MKD0068 3.0 - EMOS Advisory AI

World Trade Center, 380 St-Antoine W., Suite 2000, Montreal, Quebec, Canada H2Y 3X7 514-987-1303 R2.ca Information contained in this brochure is subject to patents and constitutes proprietary information of R2. No part of this document may be reproduced, distributed, or disclosed without the prior written permission of R2. All rights reserved. Copyright © Recherche 2000 Inc. 1996-2025.

TWO OPTIONAL VIEWS FOR EACH USER

Since operators and engineers have different needs, **EMOS**® **Advisory** supports a different view for each user type:



OPERATOR VIEW

Only the most critical information is displayed to reduce information overload.

ENGINEER VIEW

| 3.5 | Voltages 373.697 V Total | 3.5 | Normalized Voltages 354.633 V Total |
|---------|----------------------------------|-----|---|
| | 3.053 V _{Max} | | 2.895 V Max |
| 4 | 3.038 V | 8 | 2.883 V |
| 2.5 | 3.018 V | 2.5 | 2.867 V |
| 105 | sст 83.3 °С ^{Мах} | 0.3 | k-Factor 0.13 ^{Max} |
| | 83.0 °C | ą | 0.13 |
| 8 75 | 82.4 °C | 0 | 0.12 Min |

All process data is displayed for comprehensive electrolyzer assessment.

| Data Displayed | Operator View | Engineer View |
|--|---------------|---------------|
| Raw Voltages | | |
| Load | | |
| Pinhole Detection | | |
| Advisory Root Cause and Corrective Actions | | |
| Normalized Voltages | | |
| Single Cell Temperature | | |
| EDE Residulas | | |

SYSTEM REQUIREMENTS

ADVISORY AI PREREQUISITES

| EMOS® Server Minimum Requirements | | Part Number | Description |
|--|---|----------------------|--|
| Operating System | Microsoft Windows Server 2022 | | EMOS® Hardware |
| CPU | Intel® Xeon® processor | SWSTD | EMOS® Safety Software Package |
| Hard Drive | 2x1TB RAID1 SSD (Solid State Drive) recommended | SWSTD | EMOS® Single Cell Temperature Evaluator |
| RAM | 16 GB | SWSTD | EMOS [®] Pinhole Detector |
| Network Ports | (4) 100/1000 | | |
| Communication | OPC Link with DCS | ORDERING INFORMATION | |
| EMOS® Advisory will be provided by R2 on a separate PC. | | Part Number | Description |
| NOTE: Since computer technologies are constantly changing, please contact us to verify if your existing server can run EMOS® Advisory. | | SW400 | EMOS® Advisory Annual License |
| | | SW410 | EMOS [®] Advisory Al Annual License |

R2

PRODUCT DATA SHEET

MKD0068 3.0 - EMOS Advisory Al eal, Quebec, Canada H2Y 3X7 514-987-1303 | R2.ca

World Trade Center, 380 St-Antoine W., Suite 2000, Montreal, Quebec, Canada H2Y 3X7 514-987-1303 222 Information contained in this brochure is subject to patents and constitutes proprietary information of R2. No part of this document may be reproduced, distributed, or disclosed without the prior written permission of R2. All rights reserved. Copyright © Recherche 2000 Inc. 1996-2025.